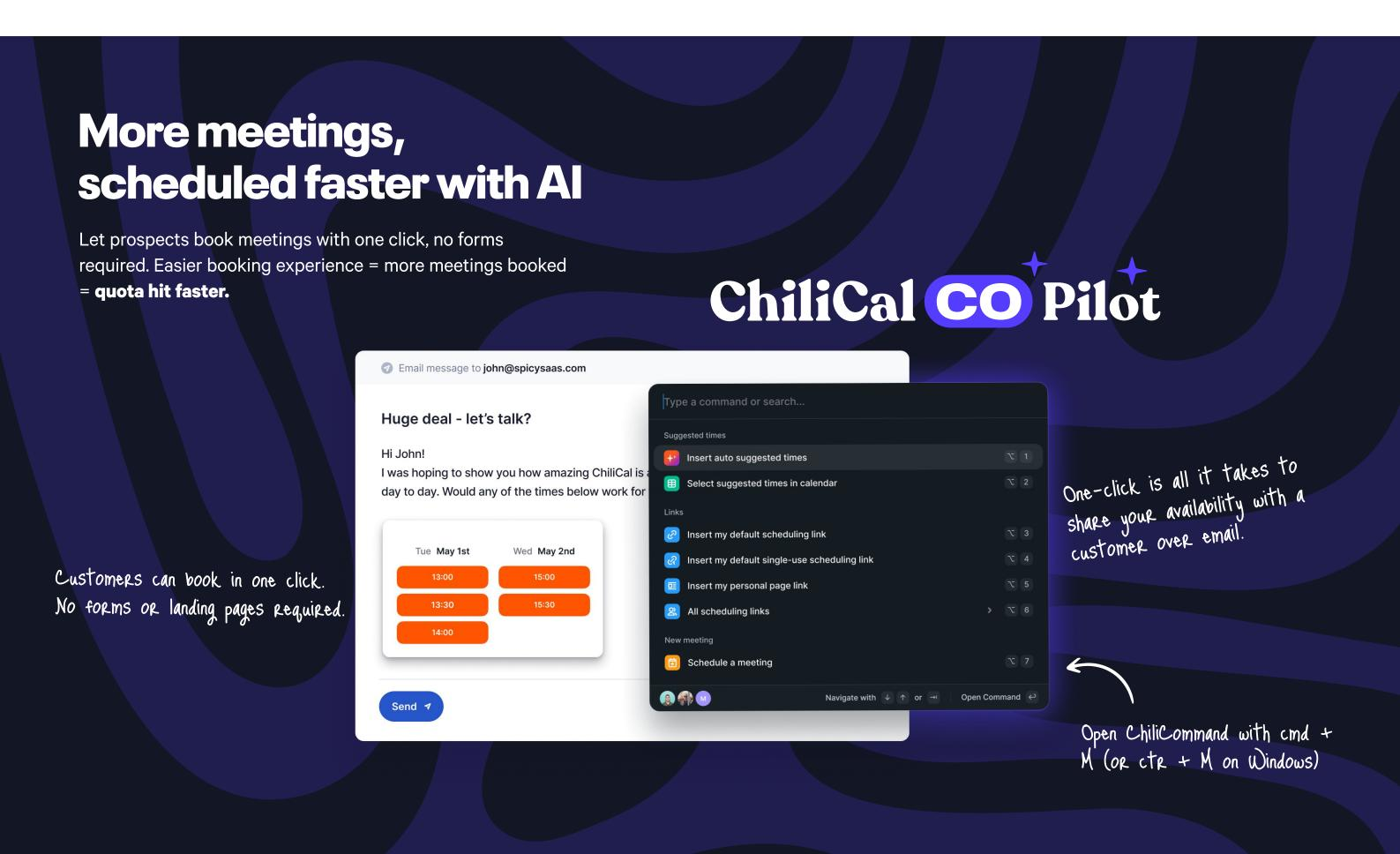




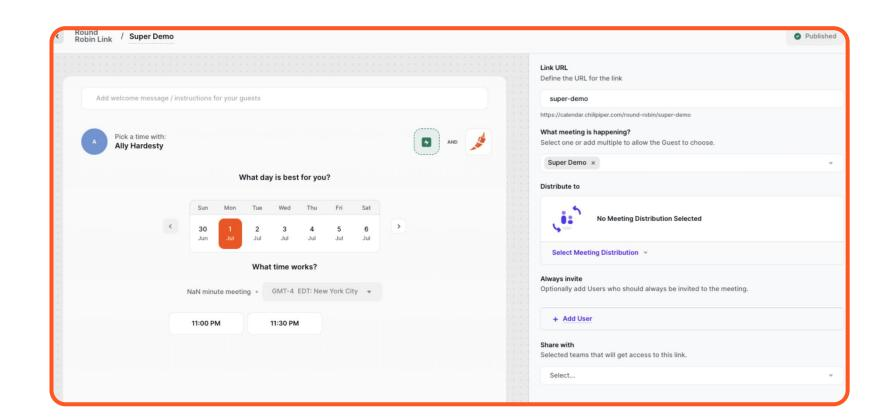
# **ChiliCal Fire Benefits**

What's New in ChiliCal 🧡



#### **Round Robin Scheduling Links**

Add team members to a scheduling link to set up simple round robin. Perfect for simpler round robin use cases that don't require ownership rules or advanced routing.



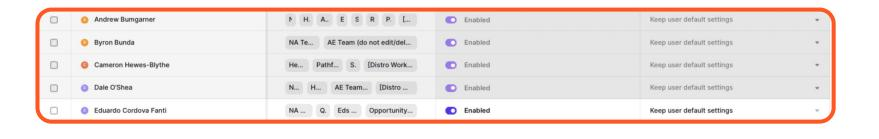
#### **User Controls**

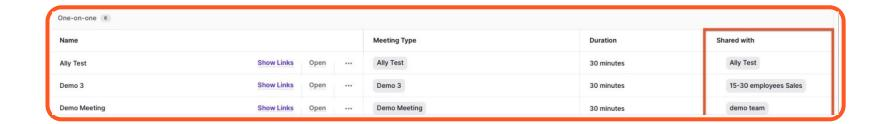
You now have full control over your reps' meeting types. You can set their default meeting type and disable personal scheduling links.

AKA no more personal meeting types messing up your reports.

### Full control over scheduling link access

Share scheduling links with teams in bulk — rather than sending to each person individually. And have full control over who sees which links.









#### Round Robin, your way

Strict Round Robin lets you route in sequential order, while Flexible Round Robin shows combined availability.

#### ChiliCal is your home-base

Manage meetings, reminders, view guest information, and schedule tasks.

## Multiple Meeting Types per scheduling link

This is handy for letting customers or prospects choose the follow-up meeting that makes sense for them.

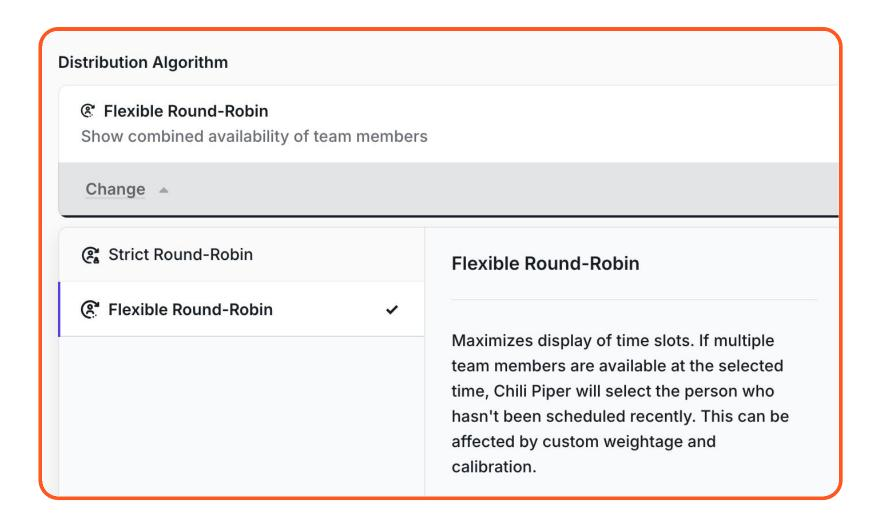
For example, you can give customers the option to choose between a 15-minute Quick Sync and a 45-minute Working Session.

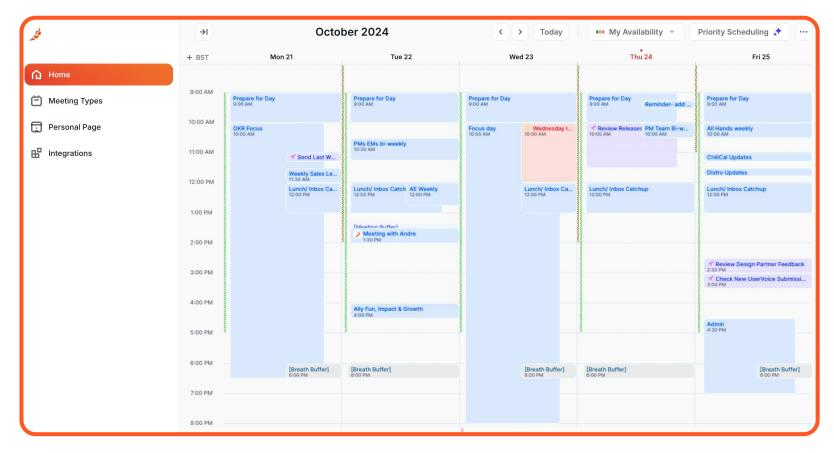
# The most advanced lead-to-account matching yet

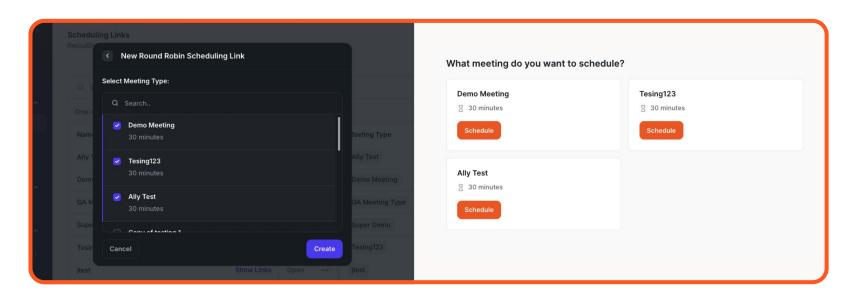
Match leads to accounts via domain identification. If there is more than one match, use filtering and tiebreakers to determine which account the lead will match to.

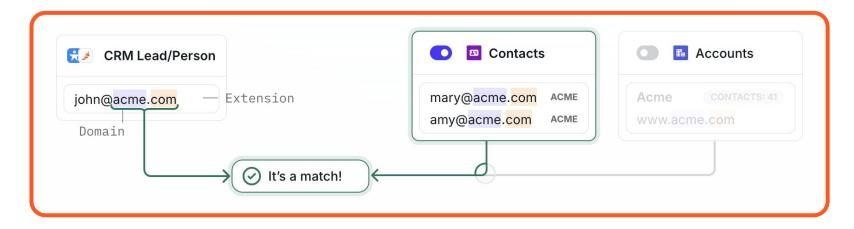
## Reusable assets = less manual work for you

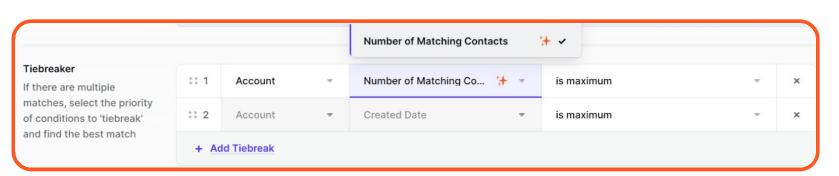
Save time by creating Meeting Types, Rules, Teams, and Distributions and reusing them across all of your Chili Piper products in a Workspace.

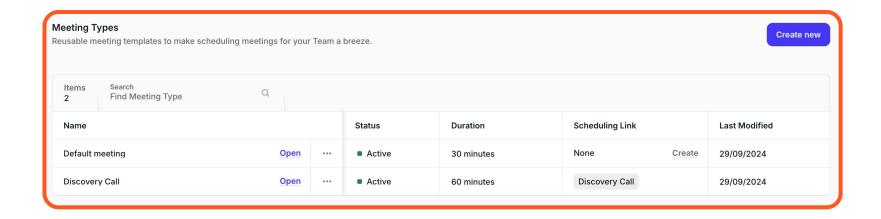
















#### Make your scheduler yours

Set up branding your way. Keep things simple with default styling — or get more sophisticated with Custom CSS. You can set branding to use across your entire instance, or customize based on Workspace.

#### **Spicy New Look**

The product dashboard for end-users is centered around their calendar.

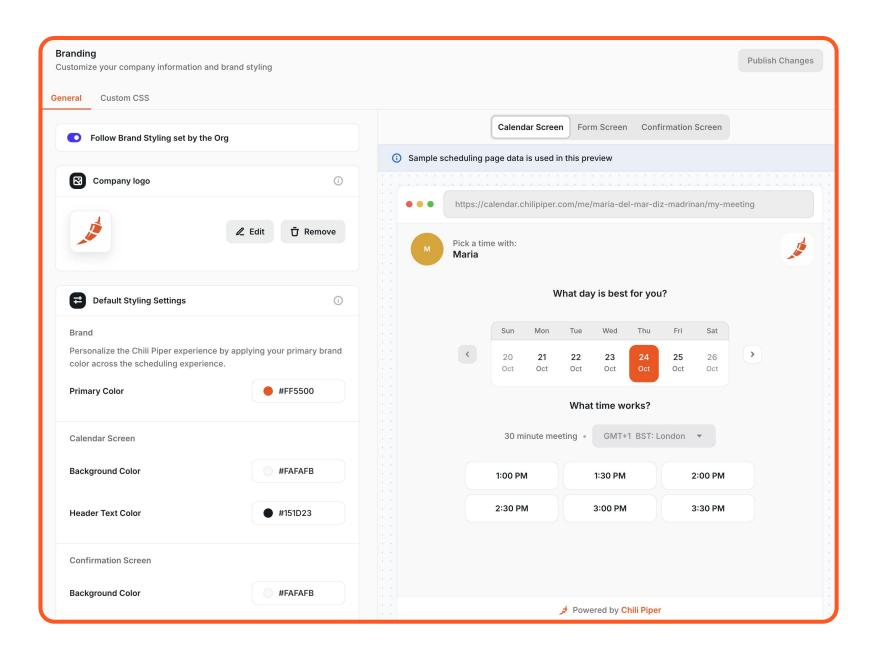
#### Only take certain calls at certain times

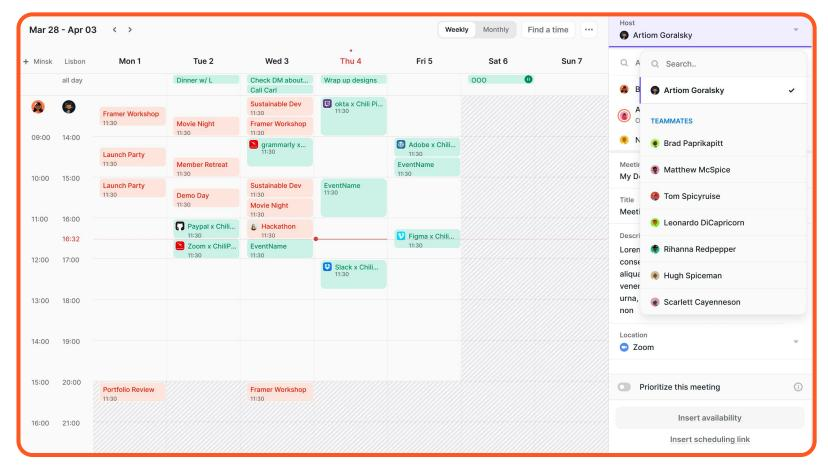
Create custom schedules for certain scenarios. For example, you could set an Office Hour schedule — only allowing customers to book during a certain time.

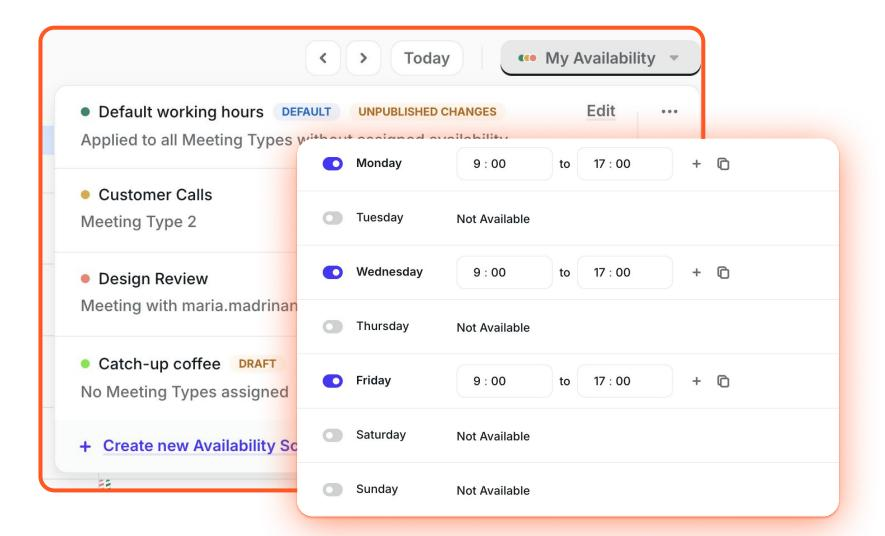
Or, if you're headed to an event, you can set up an availability schedule that only allows event-related meetings to be booked during that time.

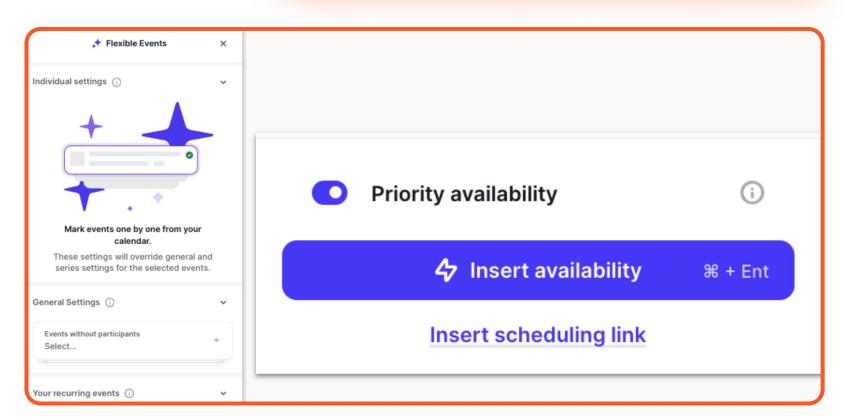
# Clear your calendar for your important prospects

Let important prospects book over flexible meetings (e.g. prospecting blocks, lunch, 1:1s). ChillCal will automatically reschedule those events to another free time in your calendar.













#### Share your availability with one-click

Auto-suggested times reads your calendar and inserts your availability into an email in just one click. No more clicking open your calendar to manually insert times.

## **Copy Team and Round Robin links** from the Chrome extension

Quickly access personal links, Team links, and round robin scheduling links from any page. Give it a try with Command + M on Mac or Cmd+Shift+M on PC.

# Let customers book meetings in just one click

Chili Piper reads the customer's email address — and schedules the meeting without any additional forms. Easy for the prospect = more meetings for you.

### **Suggested Times in your brand**

Customize the color of suggested times so you're always on-brand.

